DATASHEET - M22-D-B



M22-D-B

M22-D-BQ

216600





Delivery program

Product range	RMQ-Titan
Basic function	Pushbutton actuators
Single unit/Complete unit	Single unit
Design	Flat
	momentary
Button plate	
button plate	Blue
Button plate	
	Blank
Degree of Protection	IP66, IP67, IP69
Front ring	Bezel: titanium
Connection to SmartWire-DT	yes with SWD-RMQ connections
Front dimensions	22 × 22

Technical data

General			
Standards			IEC/EN 60947 VDE 0660
Lifespan, mechanical	Operations	x 10 ⁶	> 5
Operating frequency	Operations/h		≦ 3600
Actuating force		n	≦ 5
Climatic proofing			Damp heat, constant, to IEC 60068-2-78 Damp heat, cyclic, to IEC 60068-2-30
Degree of Protection			IP66, IP67, IP69
Ambient temperature			
Open		°C	-25 - +70
Storage		°C	- 40 - + 80
Mounting position			As required
Mechanical shock resistance		g	30 Shock duration 11 ms Sinusoidal according to IEC 60068-2-27
shipping classification			DNV GL LR
			Contractions Contractions Contractions Contractions Contractions Contractions Contractions Contractions Contractions Contractions Contractions Contractions Contractions Contractions Contractions Contractions Contractions Contractions Contractions Contractions Contractions Contractions Contractions Contractions Contractions Contractions Contractions Contractions Contractions Contractions Contractions Contractions Contractions Contractions Contractions Contractions Contractions Contractions Contractions Contractions Contractions Contractions Contractions Contractions Contractions Contractions Contractions Contractions Contractions Contractions Contractions Contractions Contractions Contractions Contractions Contractions Contractions Contractions Contractions Contractions Contractions Contractions Contractions Contractions Contractions Contractions Contractions Contractions Contractions Contractions Contractions Contractions Contractions Contractions Contractions Contractions Contractions Contractions Contractions Contractions Contractions Contractions Contractions Contractions Contractions Contractions Contractions Contractions Contractions Contractions Contractions Contractions Contractions Contractions Contractions Contractions Contractions Contractions Contractions Contractions Contractions Contractions Contractions Contractions Contractions Contractions Contractions Contractions Contractions Contractions Contractions Contractions Contractions Contractions Contractions Contractions Contractions Contractions Contractions Contractions Contractions Contractions Contractions Contractions Contractions Contractions Contractions Contractions

Indoor and protected outdoor installation

echnical data for design verification			
Rated operational current for specified heat dissipation	In	А	0
Heat dissipation per pole, current-dependent	P _{vid}	W	0
Equipment heat dissipation, current-dependent	P _{vid}	W	0
Static heat dissipation, non-current-dependent	P _{vs}	W	0
Heat dissipation capacity	P _{diss}	W	0
Operating ambient temperature min.		°C	-25
Operating ambient temperature max.		°C	70
C/EN 61439 design verification			
10.2 Strength of materials and parts			
10.2.2 Corrosion resistance			Meets the product standard's requirements.
10.2.3.1 Verification of thermal stability of enclosures			Meets the product standard's requirements.
10.2.3.2 Verification of resistance of insulating materials to normal heat			Meets the product standard's requirements.
10.2.3.3 Verification of resistance of insulating materials to abnormal heat and fire due to internal electric effects			Meets the product standard's requirements.
10.2.4 Resistance to ultra-violet (UV) radiation			Please enquire
10.2.5 Lifting			Does not apply, since the entire switchgear needs to be evaluated.
10.2.6 Mechanical impact			Does not apply, since the entire switchgear needs to be evaluated.
10.2.7 Inscriptions			Meets the product standard's requirements.
10.3 Degree of protection of ASSEMBLIES			Does not apply, since the entire switchgear needs to be evaluated.
10.4 Clearances and creepage distances			Meets the product standard's requirements.
10.5 Protection against electric shock			Does not apply, since the entire switchgear needs to be evaluated.
10.6 Incorporation of switching devices and components			Does not apply, since the entire switchgear needs to be evaluated.
10.7 Internal electrical circuits and connections			Is the panel builder's responsibility.
10.8 Connections for external conductors			Is the panel builder's responsibility.
10.9 Insulation properties			
10.9.2 Power-frequency electric strength			Is the panel builder's responsibility.
10.9.3 Impulse withstand voltage			Is the panel builder's responsibility.
10.9.4 Testing of enclosures made of insulating material			Is the panel builder's responsibility.
10.10 Temperature rise			Not applicable.
10.11 Short-circuit rating			Is the panel builder's responsibility. The specifications for the switchgear mus observed.
10.12 Electromagnetic compatibility			Is the panel builder's responsibility. The specifications for the switchgear mus observed.
10.13 Mechanical function			The device meets the requirements, provided the information in the instruction leaflet (IL) is observed.

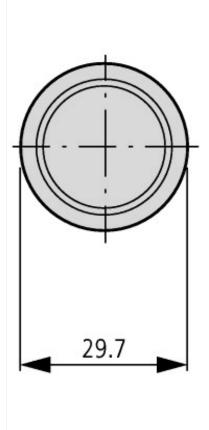
Technical data ETIM 7.0

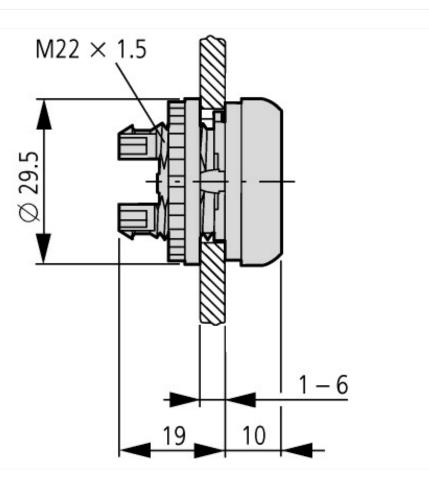
Low-voltage industrial components (EG000017) / Front element for push button (EC000221)

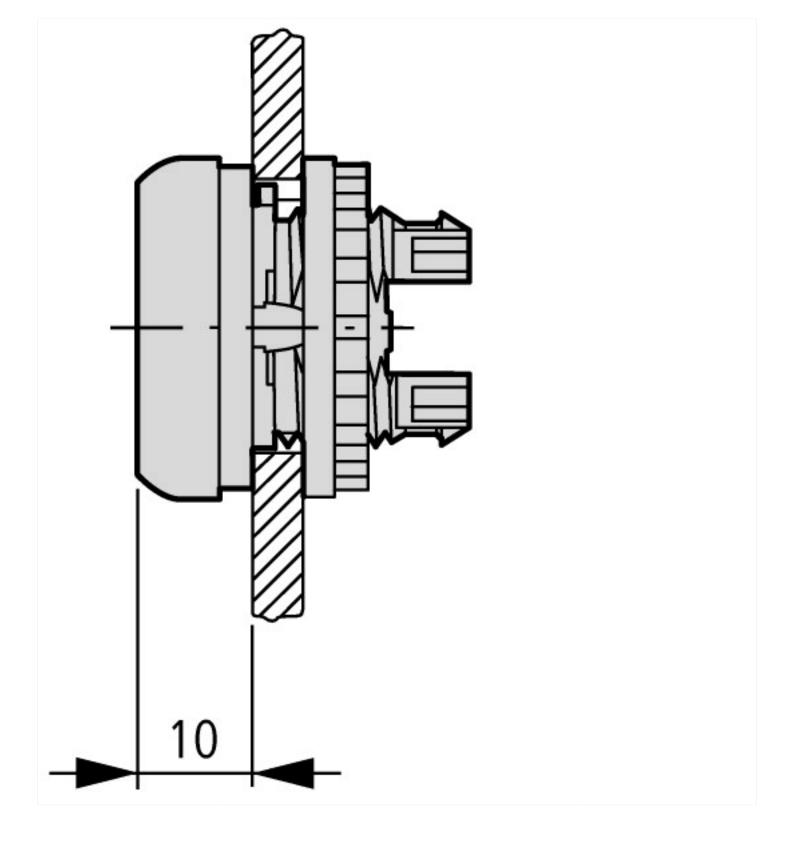
Low-voltage industrial components (EG000017) / Front element for push button (EC000221)				
Electric engineering, automation, process control engineering / Low-voltage switch technology / Command and alarm device / Front element for push-button actuators (ecl@ss10.0.1-27-37-12-10 [AKF028014])				
Colour button		В	lue	
Number of command positions		1		
Construction type lens		R	ound	
Hole diameter	m	ım 2	2.5	
Width opening	m	ım 0		
Height opening	m	im O		
Type of button		F	at	
Suitable for illumination		N	0	
With protective cover		N	0	
Labelled		N	0	
Switching function latching		N	0	
Spring-return		Y	es	
With front ring		Y	es	
Material front ring		Р	lastic	
Colour front ring		C	hrome	

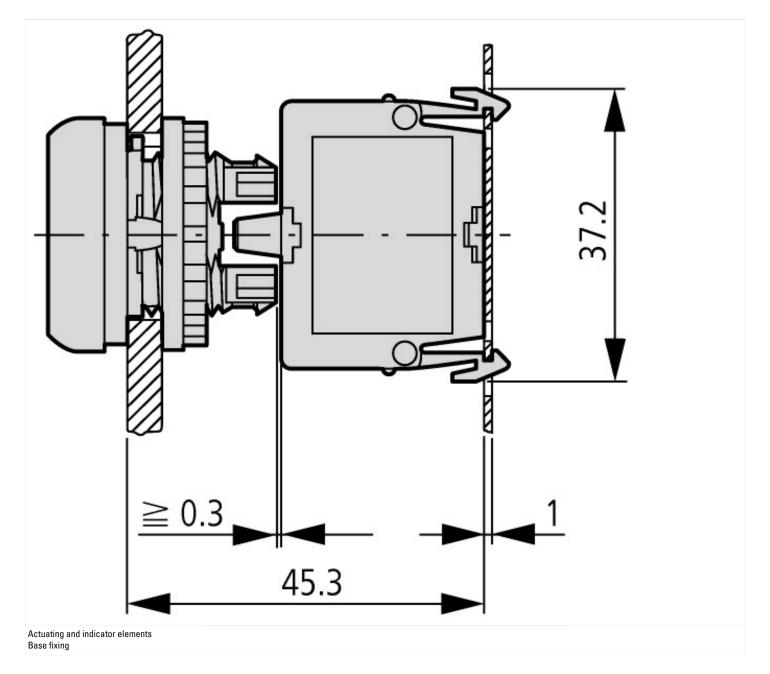
Degree of protection (IP), front side	IP67/IP69K
Degree of protection (NEMA), front side	4X
Approvals	
Product Standards	IEC/EN 60947-5; UL 508; CSA-C22.2 No. 14-05; CSA-C22.2 No. 94-91; CE marking
UL File No.	E29184
UL Category Control No.	NKCR
CSA File No.	012528
CSA Class No.	3211-03
North America Certification	UL listed, CSA certified
Degree of Protection	UL/CSA Type 3R, 4X, 12, 13

Dimensions









Additional product information (links)

IL04716002Z (AWA1160-1745) RMQ-Titan System

IL04716002Z (AWA1160-1745) RMQ-Titan ftp://ftp.moeller.net/DOCUMENTATION/AWA_INSTRUCTIONS/IL04716002Z2018_10.pdf System